## Survey Results for CSUEB PreK-12 Professional Education Unit Exit Survey

This East Bay Education Unit (TED, EDLD, EPSY and CSD) survey is used to gather "common" data from it's credential and master's students for programs in Adm Svcs, Curr/ECE, Ed Tech, PPS, Reading, Spec Ed, Speech, and Teaching; programs may optionally include a supplemental exit survey

Included Response Periods: MS in Education, Reading Spr'14

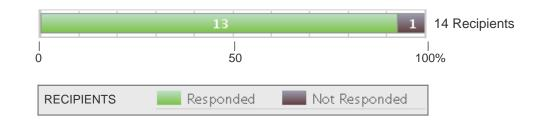
Compare Results By: Course

Included Courses/Organizations: All Courses

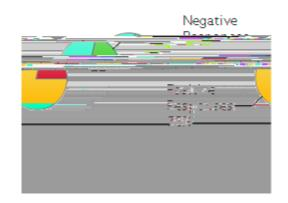
## Overall Summary

Total Survey Recipients: 14

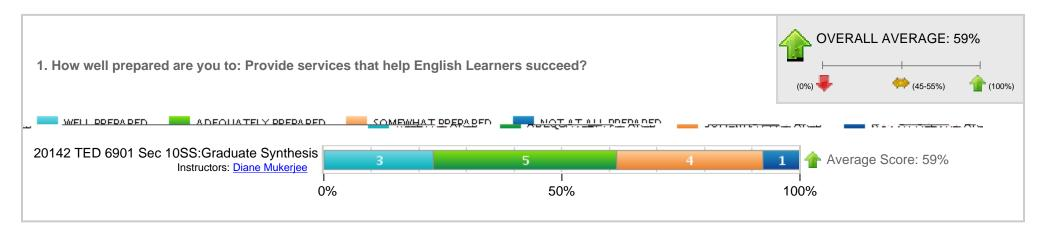
Response Rate for MS in Education, Reading Spr'14

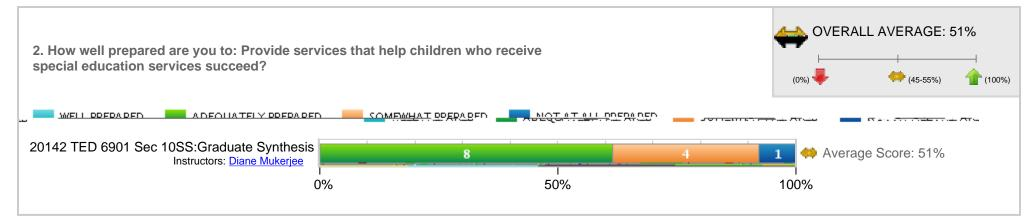


- Dynation Pagagage Summary-



## **Detailed Question Results**





6/11/2014

3. How well prepared are you to: Create a school environment in which all individuals are treated with respect, dignity, trust, and fairness?





6. Think back to all of your experiences in your Credential/Masters program. How would you rate the program?

